

Welcome to CE Advance

Welcome to CE Advance

Our premium platform, CE Advance, delivers a comprehensive economic research solution personalized to your needs.

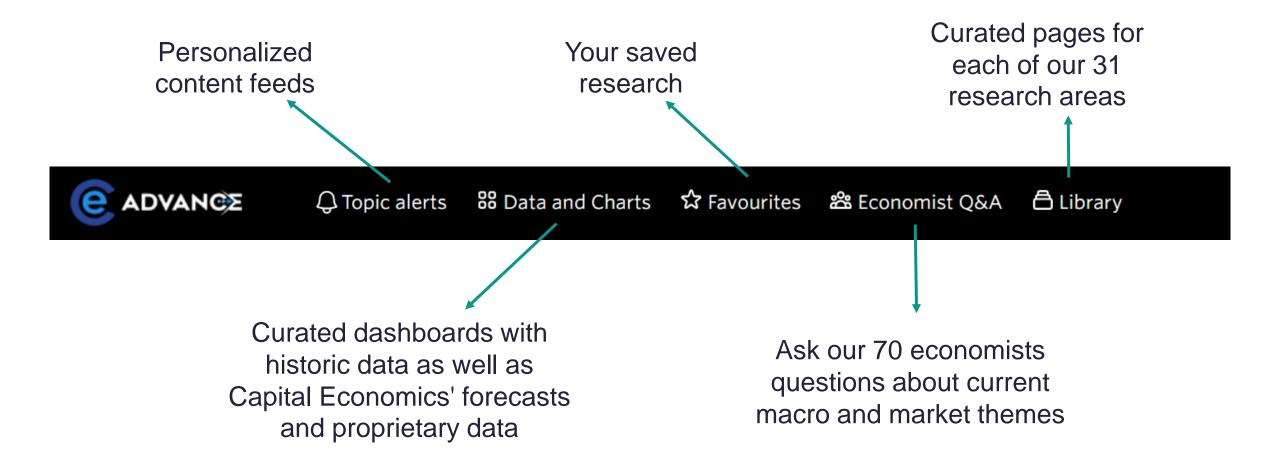
Clients will have access to customizable research feeds, data & charting insights, access to our world-class team of 70+ economists and other features designed to deliver the high-quality economic insight you need.

About us

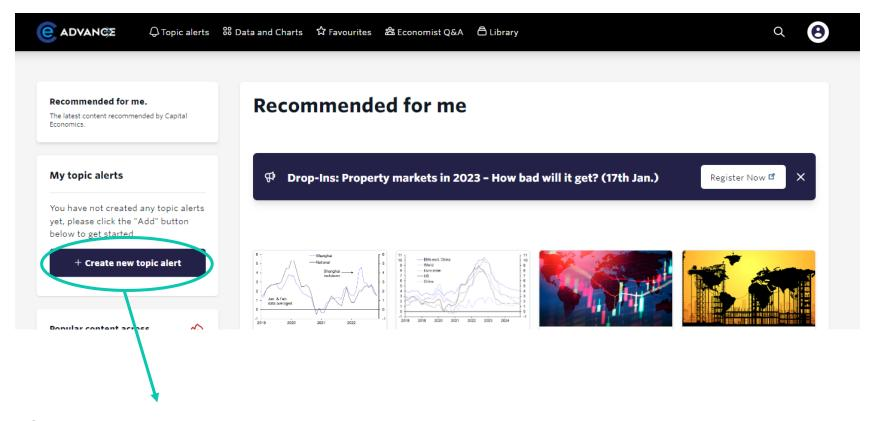
Capital Economics is a leading provider of independent economic research. Our team of 70+ economists produces award-winning research, ranging from timely insights on incoming data to thoughtful analysis of big picture thematic issues, for over 100 economies.



Navigation overview



Creating a topic alert



Click the 'Create new topic' alert button on the Topic alerts page



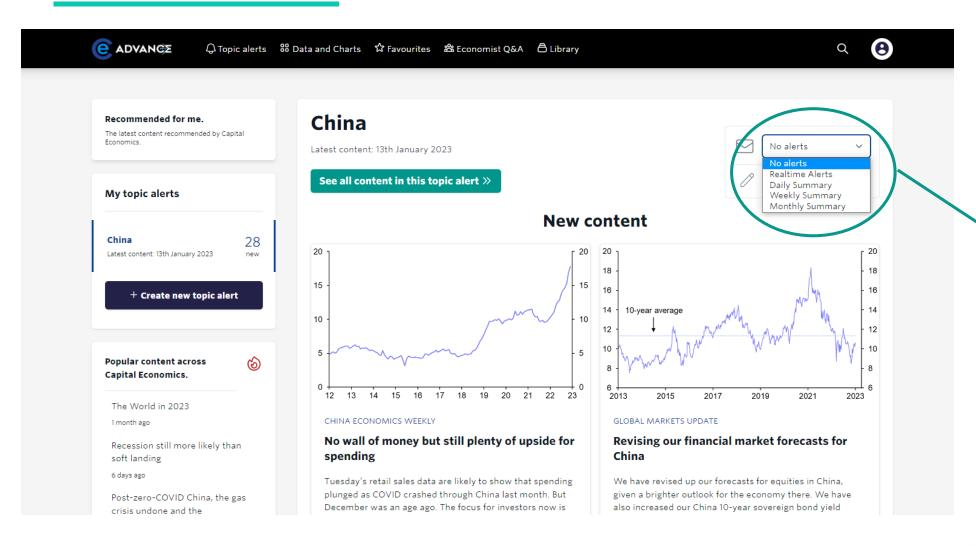
Creating a topic alert



- 1 Give your topic alert a name
- 2 Select any keywords and click tags to refine your topic alert if there is an arrow next to a tag you can click it to see it's subtags
- 3 Click the Save topic button to create the topic alert

The criteria of your topic alert can be changed at anytime and you can create multiple topic alerts

Creating a topic alert



Select the frequency you wish to receive topic alert email notifications



Browse our Curated Dashboards

Our teams have prepared a collection of specially curated dashboards to get you started ☐ Topic alerts

St Data and Charts

Favourites

Economist Q&A

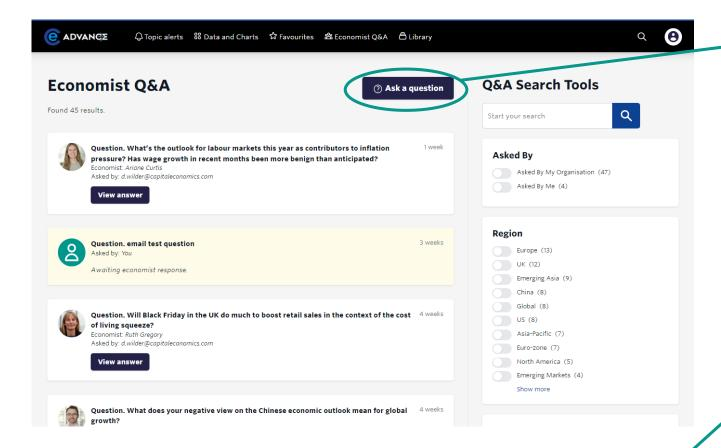
Library **China Reopens** Data and Charts Browse a selection of dashboards curated by 8 High-frequency indicators showing the rebound in activity following China's reopening ☐ Topic alerts

Conomist Q&A ☐ Library

Conomist Q&A ☐ Library Latest content 4 days ago pards Data and Charts **Data and Charts** Consumers are returning to the streets Disruption to shipping was short-lived Browse a selection of dashboards curated by Subway passengers in 23 cities in China (% of 2019, 7d ave.) Capacity of ships at Chinese ports (N of 2019, 30d ave.) e New Dashboard **Curated Dashboards** Subway passengers (% of 2019, 7d avg.) - China My dashboards CE Advance dashboards are specially curated by our team of economists to help deepen 19 Oct 2022 Value: 74.6 your understanding of key macro and market themes sation's is New content 3 days ago Items Relaxation of COVID controls ("20 measures", 11th Nov.) ds available - Arriving ships - Departing ships + Create New Dashboard Sources: Refinitiv, Capital Economics Sources: Refinitiv, Capital Economics More Dashboards Diport < Share 11th January 2023 Explore the source data 11th January 2023 Explore the source data My organisation's **UK Monthly GDP** The Fracturing of **US Inside Inflation** China Reopens dashboards Monitor the Global ent across Domestic travel is on the mend. ... and so is international travel Tracking the evolution of High-frequency Economy Long-distance passenger travel in China over Lunar New Year period (% of 2019, 7d avg Mainland arrivals in Hong Kong (24th Jan. 2020 = 100. 7d avg.) US CPI inflation and our indicators showing the Tracking the evolution of No dashboards available. rebound in activity forecasts. UK monthly GDP and our An interactive guide to following China's the fracturing of the reopening. global economy into + Add More Dashboards China- and US-aligned

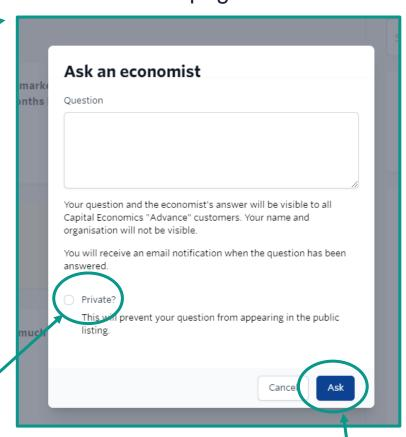


Ask an Economist a question



If you want your question to be private to your organization tick the private checkbox (all public questions will be anonymous no matter what)

Click the Ask a question button on the Economist Q&A page



Enter your question and click the **Ask button**

Additional Features

Popular content across Capital Economics.



China does pose a global inflation risk - but not for the reasons most think

15 hours ago

The World in 2023

1 month ago

Consumer Prices (Dec.)

4 days ago

Upgrade to 2023 China forecast and its implications

4 days ago

Recession still more likely than soft landing

1 week ago

View all popular content

Key Issues Turkey's Next Crisis? Global Housing Boom to Bust The Fracturing of the Global Economy Europe's Energy Crisis The Rebirth of Inflation The World with Higher Interest Rates Russia-Ukraine: The Economic and Market Consequences

In the website sidebars, you can find a list of popular content across our client base (as recommended by our economists), and research collections on key, topical and longterm issues.



Resources

Roundup of the latest analysis and forecasts across major global central banks

A list of our upcoming and past drop-ins and webinar events. All past events include shareable recordings

Resources Forecast Hub Central Bank Hub Capital Calls ___ **Events and Webinars** Podcasts Consultancy

An overview of our consultancy offering

An overview of forecasts and key views across each of our research areas

Our highest conviction macro calls and their market implications

Links to our weekly podcast featuring Neil Shearing, our Chief Economist, and regular appearances from our senior economist team

Key contacts

Send an email to your Account Manager or Support@capitaleconomics.com with any additional questions.

